

Webcast and Conference call FY 2015 financial results

29 March 2016

Vladimir Chubar CEO, Member of the Supervisory Board

Eric de Beauchamp Senior Vice President

MKB.RU



Disclaimer

This presentation is based on the audited IFRS results for FY2015, FY2014 and FY2013. However, it includes certain information that is not presented in accordance with the relevant accounting principles and has not been verified by an independent auditor. CBM has taken all reasonable care to ensure that in all instances the information included in the presentation is full and correct and is taken from reliable sources. At the same time the presentation should not be seen as providing any guarantees, express or implied, to its accuracy or completeness. Furthermore, CREDIT BANK OF MOSCOW undertakes no guarantees that its future operations will be consistent with the information included in the presentation and accepts no liability whatsoever for any expenses or loss connected with the use of the presentation. Please note that due to rounding, the numbers presented may not add up precisely to the totals provided and percentages may not precisely reflect the absolute figures.

This presentation contains statements related to our future business and financial performance and future events or developments involving CREDIT BANK OF MOSCOW. Such forward-looking statements are based on the current expectations and certain assumptions of CREDIT BANK OF MOSCOW's management, and, therefore, should be evaluated with consideration taken to risks and uncertainties inherent in our business. A variety of factors, many of which are beyond CREDIT BANK OF MOSCOW's control, can materially affect the actual results in comparison to such statements.

Information contained in the presentation is valid only as at the stated date. CREDIT BANK OF MOSCOW undertakes no obligation to update or revise the information or any forward-looking statements in the presentation to reflect any changes that can happen after the given date.

This presentation is meant for information purposes only. Please note that the presentation does not constitute any officially recognized version of the financial statements. This presentation does not constitute an offering of securities or otherwise constitute an invitation or inducement to any person to underwrite, subscribe for or otherwise acquire securities of CREDIT BANK OF MOSCOW. Although reasonable care was used to prepare and maintain the electronic version of the presentation, CREDIT BANK OF MOSCOW accepts no liability for any loss or damage connected to the electronic storage or transfer of information.



Key developments and business overview	3
Financial performance	7
Annex	14



Overview

Key highlights

- #11 bank in Russia by total assets¹
- #3 privately owned bank in Russia by total assets¹
- Over 15,000 active corporate banking customers and c. 950,000 retail banking customers²
- 63 offices and 21 cash offices, over 5,300 payment terminals and c. 930 ATMs in Moscow Area²
- 6,200 employees³
- Credit ratings: BB from Fitch, BB- from S&P, B1 from Moody's
- In November 2015, CREDIT BANK OF MOSCOW purchased cash handling business from Rosbank – NCO INKAKHRAN

Financials

Balance sheet (RUB bln)	2013	2014	2015
Total Assets	454.2	584.8	1,208.2
Gross Loans	317.9	394.2	629.9
Customer Deposits	274.9	334.9	898.7
Shareholder's Equity	50.7	60.0	92.3
Key Ratios			
NPL 90+ / Gross Loans	1.3%	2.3%	5.1%
Total CAR (Basel III)	14.7%	15.8%	16.5%

Income Statement (RUB bln)	FY2013	FY2014	FY2015
Net interest income (before provisions)	17.4	25.9	29.3
Net Income	8.9	5.6	1.5
Key Ratios			
RoAA	2.4%	1.1%	0.2%
RoAE	20.1%	10.1%	2.1%
Net Interest Margin	5.2%	5.8%	3.9%
Cost / Income	31.2%	33.9%	26.4%

Share capital structure development in 2015

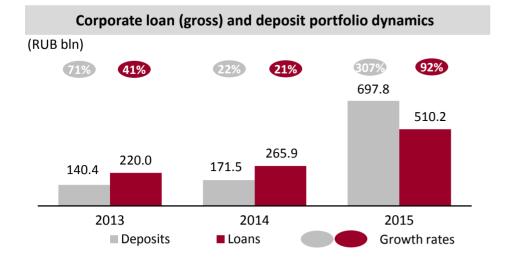


- Roman Avdeev 4
- EBRD
- IFC
- RBOF
- Region Portfolio Investments AM
- Regionfinansresurs AM
- Rosgosstrakh
- Powerboom Investments
- Kapital Insurance
- Other minority shareholders

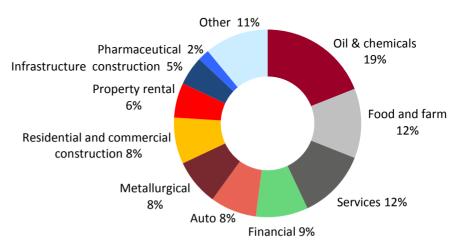


- 1) Banki.ru ranking as of 1 March 2016
- 2) As of 1 March 2016
- 3) As of 1 March 2016 (including c. 1,070 employees of INKAKHRAN)
-) Share of Concern Rossium LLC, which is 100% owned by Roman Avdeev

Corporate banking as the main driver of growth



Corporate loans breakdown by industry (YE 2015)



Strategic Pillars

Strong and Quality Client Base

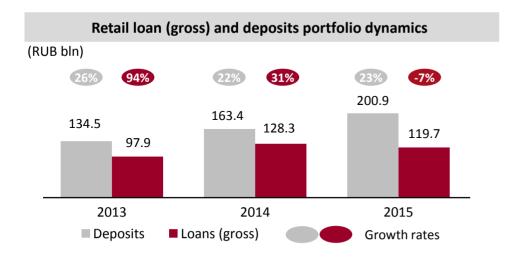
- Over 15,000 active corporate clients
- Focus on increasing contribution of larger corporates
- Core customers are industry leaders


Risk Management as Key Priority

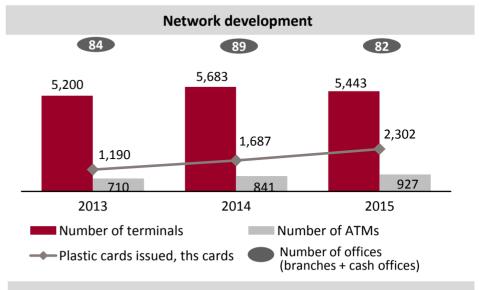
- Well-diversified loan portfolio
- Focus on shorter term lending
- Synergies with cash handling business, enabling effective credit monitoring



Retail banking: conservative lending policy







Key developments and strategy

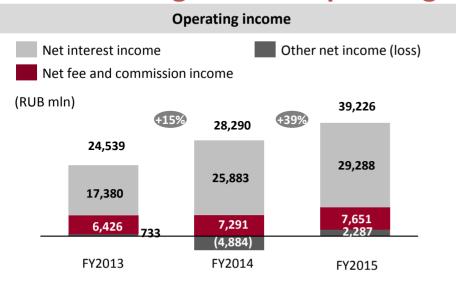
- Retail banking share in the Bank's total loan portfolio decreased to 19% as at YE2015 (33% as at YE2014)
- Sticker loan granting requirements for the purpose to maintain portfolio quality resulted in decrease of new loans origination
- Target retail credit products are consumer loans and mortgage loans
- Total number of retail customers is approx. 950 ths (approx. 790 ths as at YE2014)
- **61** branches and **21** cash offices in Moscow and Moscow Region as at 1 January 2016
- 12th largest bank by retail deposits in Russia (Banki.ru, as at 1 March 2016)

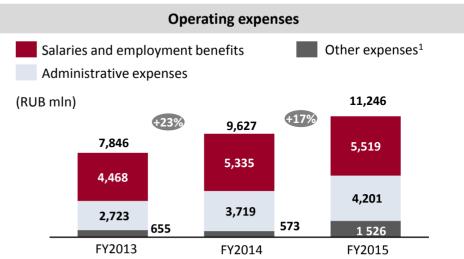


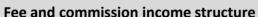
Key developments and business overview	3
Financial performance	7
Annex	14

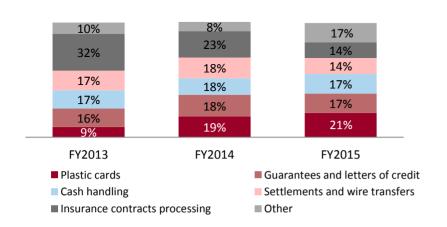


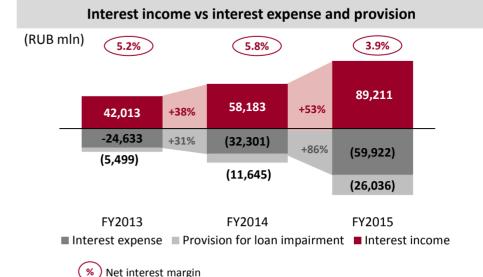
A considerable increase in operating income accompanied by a moderate growth of operating expenses





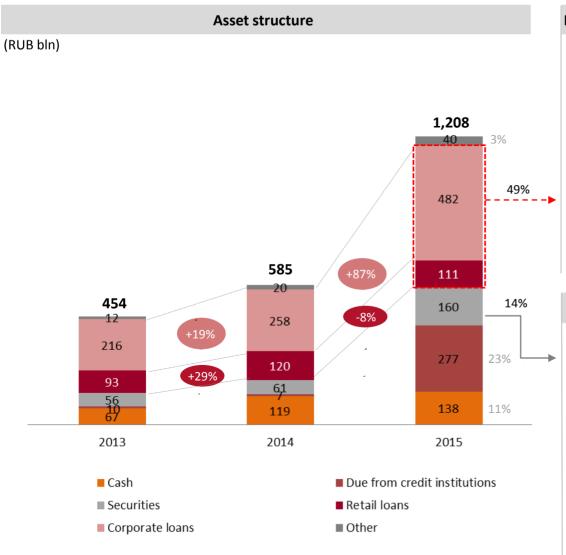









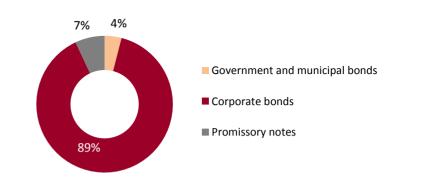
Robust growth with focus on quality of assets



Diversified loan portfolio with prevalence of sustainable corporate base



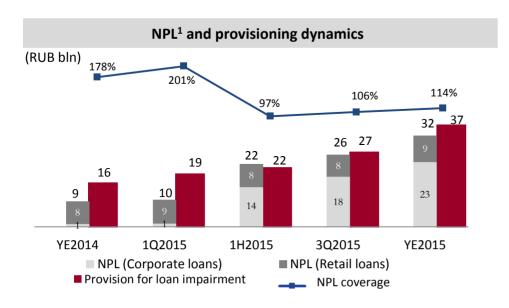
High quality securities portfolio




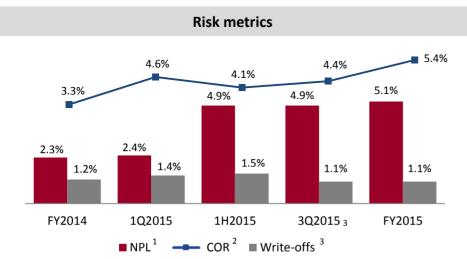
 The securities portfolio is used as a liquidity buffer as 80% of the portfolio is qualified in the Lombard list of the Central Bank of Russian Federation



Loan portfolio quality





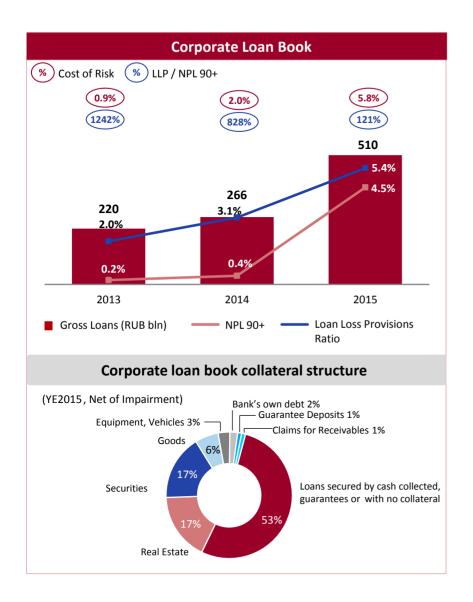


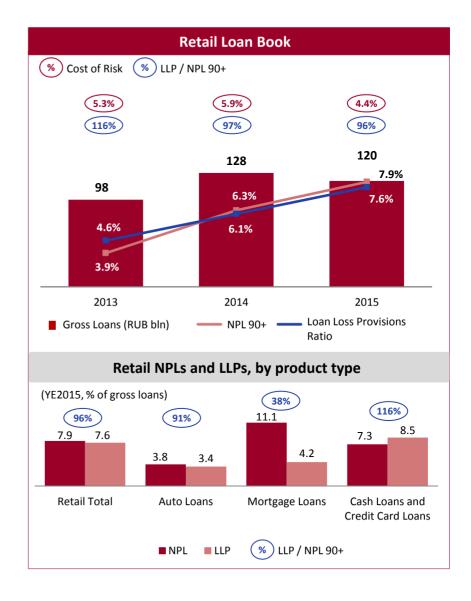
- Loan portfolio is consistently well-provisioned
- Deterioration of loan portfolio quality in 2015 was mostly driven by few large corporate exposures
- Share of written-off loans in the loan portfolio maintained at a very low level of 1.1%



- **CREDIT BANK** 1) NPLs are loans with payments that are overdue >90 days (figure does not include renegotiated loans)
 - 2) Cost of risk is calculated as impairment allowance net charge (annualised) to average loan portfolio for the period
 - 3) Write-offs are calculated as net write-off (annualised) to average loan portfolio for the period

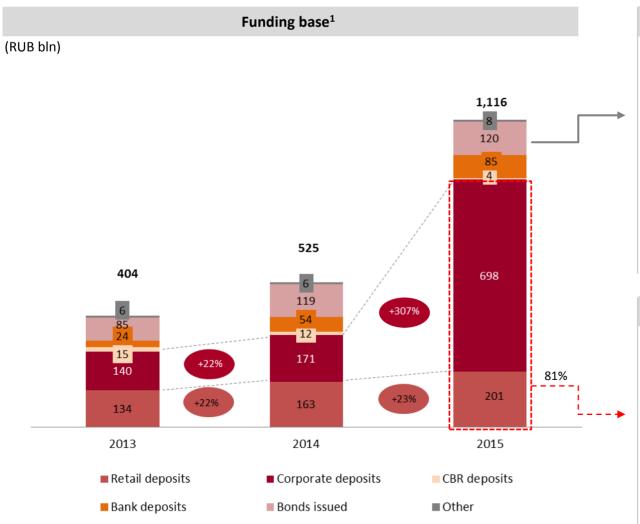
A coverage of NPL by provisions is maintained at a safe level

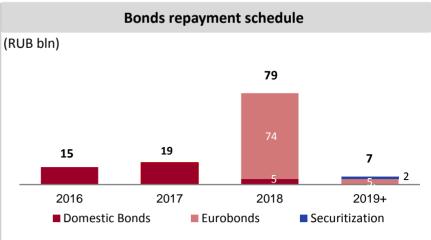


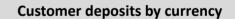


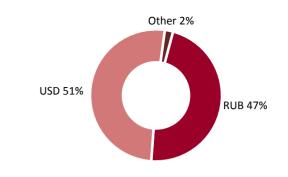


Well Balanced Funding Structure





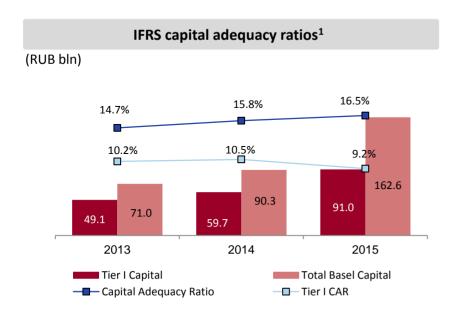


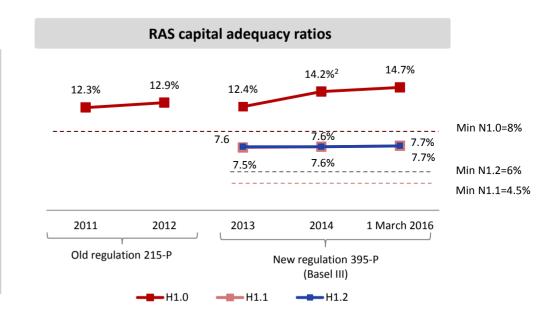




1) Equals to liabilities

Strong Capital Position





- The Bank consistently maintains one of the most sound capital adequacy ratios in the market
- In accordance with dividend policy all net income is capitalized
- Sustainable support from the shareholders for a cumulated amount of RUB 22.8 billion from 2010 until now
- The Bank completed IPO in June and SPO in December on the Moscow Exchange and raised 13.2 and 16.5 billion respectively
- In June 2015, the Bank included subordinated debt attracted earlier from the Deposit Insurance Agency in the form of federal loan bonds totaling 20.2 billion rubles to the additional sources of capital
- In December the Bank attracted a subordinated debt from one of its corporate clients in the amount of 300 million USD, which included in Tier II capital



Key developments and business overview	3
Financial performance	7
Annex	14



Key metrics of financial performance

RUB, mln	2013	2014	2015	2014-2015 Change, %
Total assets	454 202	584 839	1 208 201	+107%
Loans to customers (gross)	317 860	394 191	629 939	+60%
Total equity	50 658	59 987	92 338	+54%
NPL / Gross loans	1.3%	2.3%	5.1%	-
Total provisions / NPL	212.6%	178.4%	113.7%	-
Tier 1 Capital Ratio	10.2%	10.5%	9.2%	-
Total CAR	14.7%	15.8%	16.5%	-
RUB, mln	YE2013	YE2014	YE2015	2014-2015 Change, %
Net interest income	17 380	25 883	29 288	+13%
Net fee and commission income	6 426	7 291	7 651	+5%
Net income	8 880	5 569	1 509	-73%
NIM	5.2%	5.8%	3.9%	-
RoAE	20.40/	10.1%	2.1%	-
	20.1%	10.176	2.1/6	
RoAA	2.4%	1.1%	0.2%	-

